

## **Series 36XW**

## Piezoresistive level probe with highest accuracy

#### **Features**

- RS485 interface can be combined with analog interface
- Analog interface rangeable by RS485 interface (turn-down)
- · Modbus RTU protocol for process values and configuration
- · Excellent long-term stability
- · For many years of maintenance-free operation

## **Technology**

- · Insulated and encapsulated piezoresistive pressure sensor
- · High-quality pressure transducer and tried-and-tested mathematical compensation
- · Robust stainless-steel housing

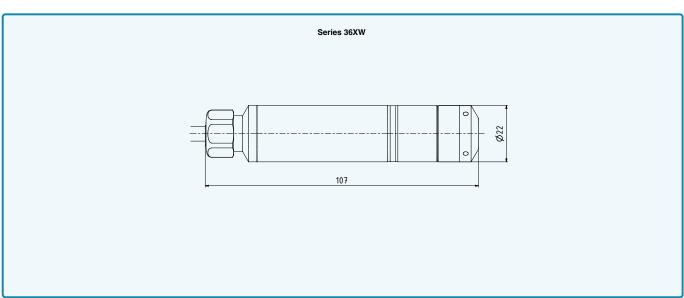
## **Typical applications**

- · Hydrostatic pressure measurement
- · Level measurement: groundwater, surface water
- · Fill level measurement: water tanks, fuel tanks

Accuracy  $\pm\,0.05~\text{\%FS}$  Total error band  $\pm\,0.1~\text{\%FS}$  @ 0...50 °C Pressure ranges 0...0,3 to 0...30 bar









# Series 36XW - Specifications

## Standard pressure ranges

Water column approx.	Relative pressure	Absolute pressure	Proof pressure
	PR	PAA	
03	00,3		3
010	01		3
010		0,82	9
030	03	0,84	9
060	06	0,87	18
0100	010	0,811	30
0160	016	0,817	40
0300	030	0,831	40
mH2O	bar rel.	bar abs.	bar
Analog interface also rangeable to other units	Reference pressure at atmospheric pressure	Reference pressure at 0 bar abs. (vacuum)	With reference to reference pressure
Note	PAA 0,82 bar: Special measuring ranges are required for installations above 2000 m a.s.l		

#### **Performance**

#### Pressure

11033410			
Digital nonlinearity	≤ ± 0,02 %FS	Best fit straight line (BFSL)	
Accuracy @ RT (2025 °C)	≤±0,05 %FS	Non-linearity (best fit straight line, BFSL), pressure hysteresis, non-repeatability, zero point deviation and amplification deviation.	
Total error band (050 °C)	≤±0,1 %FS	Maximum deviation within the specified pressure and temperature range. Experience shows that, outside the compensated temperature range, the total error band in the ambient temperature range is expanded by 0,1 %FS.	
Compensated temperature range	050 °C	Other temperature ranges between -2085 °C are possible as an option.	
Analog interface additional deviation	≤±0,05 %FS	With reference to accuracy @ RT and the total error band.	
	typ. ± 0,05 %FS	Per year under reference conditions, annual recalibration recommended.	
Long-term stability	max. ± 0,1 %FS		
Position dependency	≤±2 mbar	Calibrated in vertical installation position with pressure connection facing downwards.	
Resolution	0,0005 %FS	Digital	
Signal stability	0,0025 %FS	Digital noise-free	
Internal measurement rate	≥ 1800 Hz	≥ 6000 Hz in the case of the "3-wire + digital (010 V, 05 V)" version	
Pressure range reserve	± 10 %	Outside the pressure range reserve, +Inf / -Inf is displayed.  If there is an error in the device, NaN is displayed.	
Note	For pressure ranges < 1 bar, all data apply with reference to a full-range signal (FS) of 1 bar.		



# Series 36XW - Specifications

#### Temperature

Accuracy	≤±1,5°C	The temperature is measured on the pressure sensor (silicon chip) that sits behind the metallic separating diaphragm.	
Optional	≤ 0,1 °C	The temperature is also measured by a Pt1000 sensor behind the pressure transducer.	
Resolution	≤ 0,01 °C		
Internal measurement rate	≥ 10 Hz		
Note	The data apply within the compensated temperature range.		

#### **Electrical data**

Connectivity	digital	2-wire + digital		3-wire + digital	
Analog interface		420 mA	010 V	05 V	0,12,5 V
Digital interface	RS485	RS485	RS485	RS485	RS485
Voltage supply	3,232 VDC	832 VDC	1332 VDC	832 VDC	3,232 VDC
Voltage supply with lightning protection (extended shock voltage protection)	4,532 VDC	1032 VDC	N/A	N/A	N/A
Power consumption (without communication)	< 8 mA	3,522,5 mA	< 8 mA	< 8 mA	< 8 mA
RS485 voltage insulation	± 32 VDC	± 18 VDC	± 32 VDC	± 32 VDC	± 32 VDC
Note	Disturbance of the analog interface occurs during communication via the digital interface. Simultaneous operation of the analog and digital interface is not recommended.				

Start-up time (power supply ON)	< 250 ms
Overvoltage protection and reverse polarity	± 32 VDC
GND case insulation	> 10 MΩ @ 300 VDC

## Analog interface

Load variations	< (U - 8 V) / 25 mA	2-wire
Limiting frequency	> 5 kΩ	3-wire
		2-wire
	≥ 300 Hz	3-wire (0,12,5 V)
	≥ 1000 Hz	3-wire (010 V, 05 V)
Note	Filter properties can be adjusted by the customer.	

## Digital interface

Туре	RS485	Half-duplex	
	Modbus RTU		
Communication protocols	KELLER bus protocol	Proprietary	
Identification	Class.Group: 5.24	Standard settings:	
Pressure unit	bar	bus address 1,	
Unit of temperature	°C	baud rate 9600 bit/s	
Data type	Float32 and Int32	Other default settings	
Baud rates	9600 and 115,200 bit/s	available on request. Can b reconfigured via software by the customer later.	
Lines up to	1,2 km		

#### Electrical connection

Oakla fan water analisations	PR: polyethylene (PE) ø 5,8 mm	Integrated capillary	
Cable for water applications		PAA: polyolefin (PE-based) ø 5,8 mm	
	PR: TPE-E ø 6,1 mm	Integrated capillary	
Cable for fuel applications		PAA: TPE-E ø 4,7 mm	
Standard ca	ble lengths	5 m, 10 m, 15 m, 25 m, 40 m	Others on request



# Series 36XW - Specifications

## Electromagnetic compatibility

CE conformity as per 2014/30/EU (EMC)	EN IEC 61326-1 / EN IEC 61326-2-3 / EN IEC 61000-6-1 / EN IEC 61000-6-2 / EN IEC 61000-6-3 / EN IEC 61000-6-4		
Shock voltage protection according to EN 61000-4-5	Standard	Line-Line: 50 A @ 8/20 µs	
according to Liv 01000-4-3		Line-CASE: 200 A @ 8/20 μs	
Lightning protection (extended surge protection)	Optional	Line-Line: 10 kA @ 8/20 μs	
according to EN 61000-4-5	Optional	Line-CASE: 2 kA @ 8/20 μs	

## Mechanical data

#### Wetted parts

Housing and optional pressure connection	Stainless steel AISI 316L	Others on request	
Pressure transducer separating diaphragm	Stainless steel AISI 316L		
Pressure transducer seal (internal)	FKM	Others on request	
Cable gland seal (internal)	FKM		
End cap	POM	Stainless steel 316L optional	
	PR: polyethylene (PE)	Madionaconata	
Cable sheath	PAA: polyolefin (PE-based)	Medium: water	
	PR/PAA: TPE-E	Medium: fuels	

#### Other materials

Pressure transducer oil filling	Silicone oil	Others on request
---------------------------------	--------------	-------------------

## Further details

Pressure connection	None (end cap), optional G1/4	Cas Dimensions and antions	
Diameter × length	ø 22 mm × approx. 106 mm	See Dimensions and options	
Weight (excluding cable)	approx. 150 g		


## **Environmental conditions**

Medium temperature range	-2085 °C		Icing not permitted	
Ambient temperature range	-2085 °C			
Storage temperature range	-2085 °C			
Protection	IP68	Cable gland	For relative pressure, use a cable with integrated capillary.	
Vibration resistance	10 g, 102000 Hz, ± 10 mm	IEC 60068-2-6		
Shock endurance	50 g, 11 ms	IEC 60068-2-27		



## Series 36XW - Dimensions and options

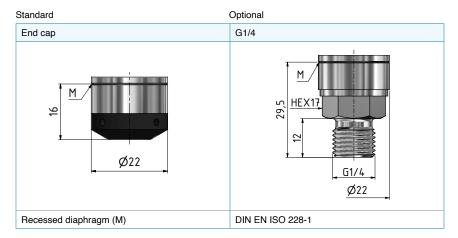
## **Electrical connections**



M: marking of diaphragm position

Cable gland	2-wire		3-wire	
Cable	420 mA		0max. 10 V	
	WH	OUT/GND	WH	GND
	RD	n.c.	RD	+OUT
	BK	+Vs	ВК	+Vs
	BU	RS485A	BU	RS485A
	ΥE	RS485B	ΥE	RS485B
	Shield on CASE		Shield on CASE	

## **Available pressure connections**



#### **Customer-specific options**

- · Other compensated pressure ranges
- Other compensated temperature ranges within -20...85 °C
- Other cable sheath materials
- Extended lightning protection
- Metal parts that come into contact with media made from Hastelloy C-276 or titanium
- · O-Rings made of other materials
- Integration of application-specific calculations: e.g. tank content calculations
- Modifications to customer-specific applications

## Examples of similar products

- · Series 26X: Highly accurate level probe with RS485 and analog interface
- Series 26Xi: Highly accurate level probe with SDI-12 interface
- Series 36XiW: Level probe with excellent accuracy with SDI-12 interface
- Series 36XiW-CTD: Level probe with excellent accuracy with RS485 or SDI-12 interface
- OEM series: Pressure transducers with digital compensation electronics (e.g. series 10LX or 20SX with thread) for integration in one's own systems



## Series 36XW - Software, scope of delivery and accessories

#### **Modbus interface**

The X-line products have a digital interface (RS485 half-duplex), which supports the MODBUS RTU and KELLER bus protocols. Details of the communication protocols can be found at www.keller-druck.com. Documentation, a Dynamic Link Library (DLL) and various programming examples are available for integrating the communication protocol into your own software.

#### Interface converters

The connection to a computer is established via an RS485-USB interface converter To ensure smooth operation, we recommend the K-114 with the corresponding mating plug, robust driver module, fast RX/TX switching and connectable bias and terminating resistors.

## "CCS30" software

The licence-free software CCS30 is used to carry out configurations and record measured values.

#### Measurement collection

- Live visualisation
- · Adjustable measuring and storage interval
- Export function
- Parallel recording in bus operation
- Up to 100 measured values per second

#### Configuration

- Call up of information (pressure and temperature range, software version, serial number etc.)
- · Readjustment of zero point and amplification
- Rescaling of analog output (unit, pressure range)
- · Adjustment of low-pass filter
- Selection of instrument address and baud rate

#### Scope of delivery

KELLER test report	USIT-Ring	
	0	
Issued by KELLER.	With G1/4 pressure connection enclosed.	

## Accessories

